1



New Zealand Music Examinations Board


THEORY - SECOND GRADE

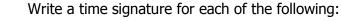
Time: 9.30am- 11.00am

Time Allowed: 1 1/2 Hours

Saturday 7th May 2011

Write your name in the box labelled 'Entrant Name'







Α

KEYS and SCALES

Total Marks 14

5

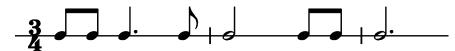
5


4

Write the scale of A major

- Write the scale descending •
- Use the given rhythm pattern •
- Write the key signature •
- Complete the scale with a double barline

Rhythm Pattern





В

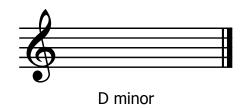
Write the minor scale that begins on the given note.


- Write the key signature
- Write one octave ascending •
- Use minims
- Mark each tone with a slur
- Complete the scale with a double barline

С

For each of the following write

- the key signature
- the tonic triad





A Major

| Que | stion 3 | INTERV | ALS | and TR | IAD | S | Το | tal M | arks 18 | |
|-----------------|------------------------------|---------------------------------------|--------|---------------------|-------|----------------------|----------|-------------------|-------------------------|---------|
| Α | | | | | | | | | 12 | |
| | Name each of t | these following int | ervals | s by numt | oer a | nd quality (| eg Major | 6 th) | | |
| | <u>‡o</u> | <u>•</u> | | , | | | | , | <mark>⊫ ‡o</mark> | |
| | | | | 00 | | <u> </u> | |)) | Θ | |
| Numbo Qualit | | | | | | | | | | |
| В | | | | | | | | | 6 | |
| | these intervals a | above the given no | otes. | | | | | | | |
| | | J | | | | | | | | |
| | | | | • | | | 0 | | | ⊒∎ |
| <u>+</u> |) o | 0 | | | | • | | | • | <u></u> |
| | Minor 6 th | Major 3 rd | Perf | ect 5 th | M | ajor 7 th | Major 6 | th | Perfect 8 ^{ve} | |
| Ques | tion 4 | | MEM | IORY | | | То | tal M | arks 12 | |
| Α | | | | | | | | | 12 | |
| | Do not w | e melody of `Pokar write the words | ekare | e Ana' froi | n me | emory | | | | |
| | | treble clef e phrasing | | | | | | | | |
| | | | | | | | | | | |
| | | | | | | | | | | |
| | | | | | | | | | | |
| | | | | | | | | | | |
| | | | | | | | | | | |
| | | | | | | | | | | |
| | | | | | | | | | | |

TRANSPOSITION

Total Marks 10

10

Α

Transpose this melody up into the key of A major. Add the new key signature.



| Question 6 | COMPOSITION | Total Marks 8 | | |
|-------------------|-------------|---------------|--|--|
| | | | | |
| Α | | 8 | | |

Place a barline before each accented syllable or word in the following couplet.

In the sun you could see the breeze Rustling the leaves of the Kauri trees Α

MUSICAL KNOWLEDGE

10

There are twelve bars in the melody below. Study it carefully then answer the questions that follow.





- 1) Add a word to show that the melody is to be played very fast.
- 2) Add a pause sign above the note in bar 12.
- 3) Add a sign below bar 10 to show that the melody is getting gradually softer.
- 4) Add a tie at a suitable place.
- 5) What is the meaning of the signs above beats 1 and 2 in bar 3?
- 6) Add an accent sign above beats 2 and 3 in bar 8.
- Name the form of the melody _____
- 8) Mark the sections of the melody with the letters A B or A B A

| 1 | |
|---|--|
| 1 | |
| 1 | |
| 1 | |
| 1 | |
| 1 | |
| 2 | |
| 2 | |

Question 7

В

GENERAL KNOWLEDGE contd.

| Giv | e the English meanings of the following terms: |
|-----|--|
| 1) | Lento |
| 2) | Allegretto |
| 3) | Allargando |
| 4) | Piu mosso |
| 5) | Dal segno |
| 6) | Cantabile |
| 7) | Accelerando |
| 8) | Senza |

8